

# Welcome to The Great Indoors...

www.indoors.ie

Doors that create the personal spaces for Living, Working, Learning, Playing and Resting.

# open the doors to your imagination...

The beauty and finish of **quality doors, sets the tone** for every room in your home.

They are unique, the one piece of furniture that travels through your entire home, room by room. **Doors help create the spaces that generate atmospheres**, from your favourite relaxing place, the buzz of the dining room or to the homely feeling after a long day.

With our commitment to excellence, innovation, and customer satisfaction we are delighted to present you with our new additions to the Indoors range.

Looking for some eye-catching décor? Why not start with the **New Feature Doors** from our **Vista Glazed Collection**, or browse our bestselling **Bolection Georgian Styles**, refined over 50 years to allow seamless integration of traditional and modern homes. Our **Classic** and **Shaker** ranges emphasise the craftsmanship and the simplicity in your home.

Or delve into our **Primed collection**, empowering you to continually update your doors with the latest colour trends, or paint them white, for that timeless effect.

From glazed doors to let in more light, to solid timber finishes, where the rich texture of the wood alone is the styling you require.

Our Indoors collection has been carefully curated for you over 50 years of Irish consumer research, to balance style, finish and value.

Welcome to this season's collection of The Great Indoors!

Indoors	Col	lection	Contents
			0011001100

12736

Vista Glazed Collection					
Fibrotech Feature					
Decorative Panel Collection					
Sliding Door Kit Collection					
Shaker Collection					
Contemporary Grooved					

Classic Collection
Oak Collection
Ledged & Braced Collection
Masonite Collection
Fire Door Collection
Door Accessories



Decorative Mouldings	92
Radiator Covers	94
Care For Your Doors	104
Index	106

### FEATURE GLAZED COLLECTION

Indoors is proud to introduce our latest innovation in interior design with the introduction of our **exclusive new Vista Feature Glazed collection**.

Crafted to elevate the aesthetic of hallways, living rooms, and kitchens, these doors boast ultra-slim vertical stiles and horizontal rails, setting **a new standard in modern elegance**.

The new Vista collection is **designed to complement** our Indoors classic and contemporary white primed doors.

The premium primed black finish adds **a touch of sophistication** for those seeking to enhance the overall ambiance of their living spaces.

Indoors' Vista Feature Glazed Doors allow natural light to flow through spaces effortlessly and are **available in clear glass or reeded glass**.









**Portland** 4 Lite Clear Glass Premium Primed Black **Portland** 4 Lite Reeded Glass Premium Primed Black



**Portland** Reeded Glass detail

Modern Feature Doors


Ultra Slim Stiles & Rails

Premium Primed Black (RAL 9003)

Clear or Reeded Glass

T Rebate Moulding Required for Double Doors

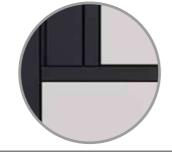






NEW

Arriving February 2024



10.00

**Seattle** Panel detail



Primed Chamferred Architrave profile see page 86

Seattle

3 Lite Clear Glass Premium Primed Black

Seattle Clear Glass

Premium Primed Black

78x24" (1981x610)

78x30" (1981x762)

80x32" (2032x813)

Modern Feature Doors

Ultra Slim Stiles & Rails

Clear Glass

78x26" (1981x660)

for Double Doors

Premium Primed Black (RAL 9003)

T Rebate Moulding Required

78x28" (1981x711)

80x34" (2032x864)

ICKNES

44MN



# FibroTech Acoustic Panels for ceiling and walls

#### **NEW TO** IRELAND

New from B&G, FibroTech acoustic panelling. FibroTech acoustic panels creates timeless beauty for both walls and ceilings as well as a sound absorbing surface for improved acoustics in your room.





FibroTech offers an extensive range of colours to choose from, and the panels can be installed horizontally as well as vertically. Our Scandinavian style timber finish panels are made with polyester, MDF and knot free real wood veneers. They are 100% FSC certified. The polyester is made from recycled plastics. We also offer the latest white panel from the Unika range which is foil-wrapped and easy to clean, making it suitable for all areas including bathrooms & kitchens.

Simply scan the QR code and see how the FibroTech visualizer app transforms any room with FibroTech acoustic panels.

#### **Key Features & Benefits**

- Sound absorbing acoustic panels
- Nordic interior design style
- Knot free real wood veneers
- Panel size: 22 x 605 x 2440mm
- Suitable for walls & ceilings
- Easily installed with glue and/or screws
- FSC certified
- Black polyester is made of recycled plastic.



The Complete Collection

**SCAN THE QR CODE** TO TRY THE VISUALIZER

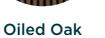














Grey Oak



#### Walnut



Smoked Oak



**Black Oak** 



# this season we are primed for colour...

Create your dream interior style with Indoors. Choose a Camden barn door to suit your Farmhouse style interior and let the light flow through your home with a Dover Marina glazed door. There are so many door styles which complement one another. The doors are timeless when painted white, or choose to add colour by painting your doors to match the latest colour trends.







# MONROE BOLECTION



Monroe Bolection mould detail



Recommend Ogee style architrave

Clear Glass Primed

Etched Glass Primed

Imperial (Metric) Monroe Clear Glass	78x24" (1981x610)	78x26" (1981x660)	78x28" (1981x711)	78x30" (1981x762)	80x32" (2032x813)	80x34" (2032x864)	THICKNESS 44MM
Monroe Etched Glass							44MM



# BEDFORD BOLECTION





**Bedford** 4 Panel Bolection Primed **Bedford** Clear Glass Primed





**Bolection** Bolection mould detail



**Recommend** Victorian Architrave and Skirting. See page 83



# FRANKLIN



**Franklin** 3 Panel Primed

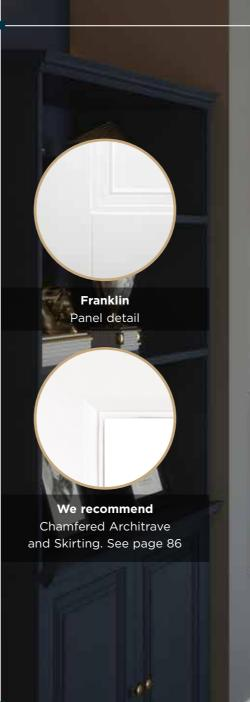




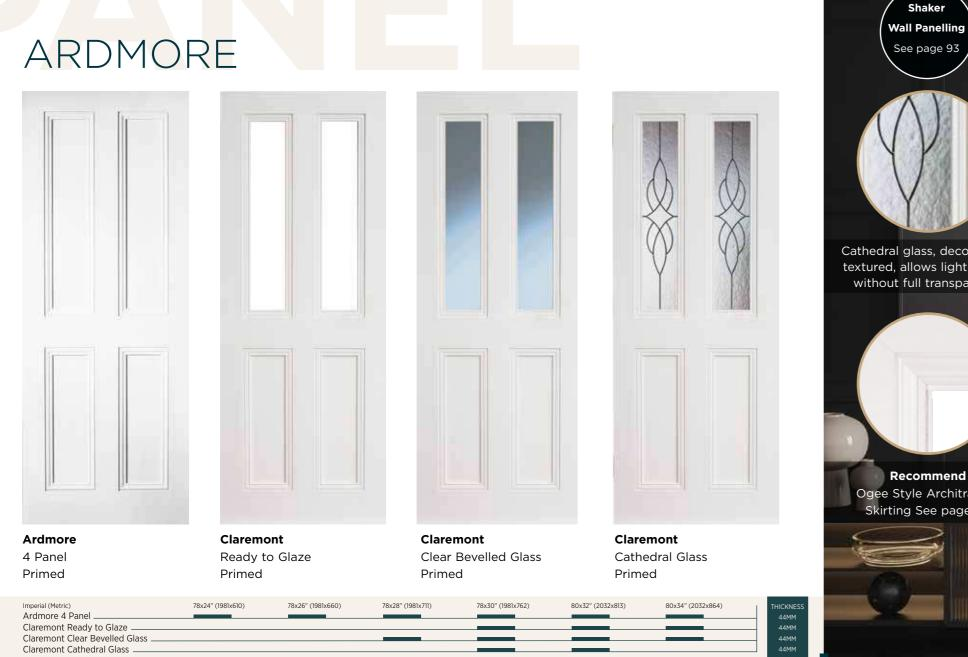


**Franklin** Frosted Glass Primed









Cathedral glass, decorative & textured, allows light to flow without full transparency

Shaker

Recommend Ogee Style Architrave & Skirting See page 84











The Indoors Manhattan Aluminium sliding door kit is the latest trend for home owners keen on "space saving". Our aluminium sliding door kit can be used for both Pocket Doors (hidden from view, where doors slide into the wall) and wall mounted sliding door systems (the kit is visibly mounted above the door opening). Its unique wheel and track system ensures the highest quality movement on the market. It comes with an optional soft close feature. For double door specifications, two kits will be required. Each Kit is 2m long and can hold a maximum weight of 100kg, Suitable for all doors between 18-44mm (thickness).

1 di di da

1

VIEWING FRANKLIN 3 PANEL



Our Loft Sliding Door Kit is a styling statement in itself. Designed to carry a single door, both door and kit combine visual aesthetics with functional space saving, ideal for the modern house or apartment. With smooth movement, it is suitable for all doors within the Indoors collection. Each Kit is 2m long and can hold a maximum weight of 100kg, Suitable for all doors up to 50mm (thickness). See pages 90-91 for details on our Sliding rail Kits and Accessories.

XXIN

Shaker style doors emphasise craftsmanship and simplicity making them a timeless choice for your home. Shaker style doors boast flat recessed panels to provide depth with dimension and offer a streamlined, modern, functional look that complements almost all decor trends.

Shaker style endures, suiting classic ,contemporary and modern home styling. Its timeless quality is a favourite for all refurbishments and new developments alike.



# BOSTON

ALSO AVAILABLE

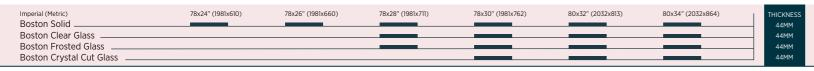
**Boston Shaker** Solid Primed

**Boston Shaker** Clear Glass Primed

**Boston Shaker** Frosted Primed



**Boston Shaker** Crystal Cut Glass Primed





Contemporary Architrave and Skirting. See page 85







KIRKLA	ND			
Kirkland	Kirkland	Kirkland	Kirkland	
4 Panel Horizontal	Clear Glass	Etched Glass	Etched Clear Border	
Primed	Primed	Primed	Primed	
Imperial (Metric) Kirkland 4 Panel Kirkland Clear Glass Kirkland Etched Glass Kirkland Etched Clear Border	78x24" (1981x610) 78x26" (1981x660)	78x28" (1981x711) 78x30" (1981x762)	80x32" (2032x813) 80x34" (2032x864) 44MM 44MM 44MM 44MM	1 1 1

Shaker Wall Panelling See page 93 Kirkland Panel detail




VIEWING KIRKLAND DOOR & CHAMFERRED ARCHITRAVE


Grooved doors are contemporary in style. Suitable for the modern home, this collection, with its sleek lines gives you the opportunity to make a statement with your interior.

If you are considering reinvigorating old spaces in your home, the variety of styles offered by our Grooved doors collection will add a signature touch to any room.










THE X

We are excited to bring you new glazed styles from our classic collection. Maximising the potential of natural light within the home through the use of glass is a fundamental idea within the interior design world.

Opting for one of our Classic Glazed doors with their beautiful detailing adds character to the essence of a room and creates areas that feel more spacious and less enclosed. Ideal for any style of home, these doors will really stand the test of time.



DOVER		
Dover 2 Panel	Dover Clear Glass	
Primed Imperial (Metric) 78x24" (1981x610) Dover 2 Panel Dover Clear Glass	Primed           78x26" (1981x660)         78x28" (1981x711)         78x30" (1981x	HICKNESS 44MM 44MM



# DOVER

**Dover Marina** 6 Lite Clear Glass Primed



**Dover Templar** 9 Lite Clear Glass Primed

Imperial (Metric) Dover 6 Lite Clear Glass	78x24" (1981x610)	78x26" (1981x660)	78x28" (1981x711)	78x30" (1981x762)	80x32" (2032x813)	80x34" (2032x864)	THICKNES 44MM
Dover 9 Lite Clear Glass							44MM



## KILLESHANDRA WINSTON





**Killeshandra** 2 Panel Smooth Primed **Winston** Clear Glazed Etched Corners Primed

Imperial (Metric)	78x24" (1981x610)	78x26" (1981x660)	78x28" (1981x711)	78x30" (1981x762)	80x32" (2032x813)	80x34" (2032x864)	1	THICKNES
Killeshandra								44MM
Winston								44MM



All of our white doors are primed and ready to be painted in any colour you choose

-


(B) and white then the


1.7



## HUDSON HUDSON GATSBY SHANNON CARRICK

<b>Hudson</b> Etched with clear border	Hudson Gatsby Leaded Style Glass	<b>Shannon</b> 4 Panel Solid FD30	<b>Carrick</b> 6 panel FD30
Primed	Primed	Primed	Primed





Our White Oak Collection is ideal for either contemporary or traditional interiors. Choose from solid and pre-glazed (toughened) options.

Have a look at the full range of matching Frames, Skirting and Architraves, on pages 80-90.

• Made with premium grade white oak real wood veneers.

• Pre-finished with three coats of hard wearing polyurethane lacquer for a durable, superb, smooth finish.

• All Oak Doors 44mm thick.

### RUSHMORE - SHAKER



Single Panel

Pre-Finished





**Rushmore** Clear Glass Pre-Finished **Rushmore** LAMSAFE<sup>®</sup> Opaque Glass Pre-Finished



**Rushmore** Etched with Clear Border Pre-Finished

Constant // Constant







## LAWRENCE



Hartford 6 Panel Pre-Finished

Addison Ready to Glaze

Imperial (Metric)

Hartford \_

Lawrence\_\_\_\_

Lawrence 4 Panel Pre-Finished

78x28" (1981x711)

78x26" (1981x660)

78x24" (1981x610)

### ADDISON



Addison Ready to Glaze Pre-Finished

80x32" (2032x813)

78x30" (1981x762)



# ADDISON




Addison Glazed Clear Bevelled Glazed Pre-Finished



Addison Austen Clear Glass Pre-Finished

Imperial (Metric) Addison Glazed	78x24" (1981x610)	78x26" (1981x660)	78x28" (1981x711)	78x30" (1981x762)	80x32" (2032x813)	80x34" (2032x864)	THICKN 44M
Addison Austen							44M







Camden

Camden Framed Ledged & Braced Framed Ledged & Braced Reverse Detail



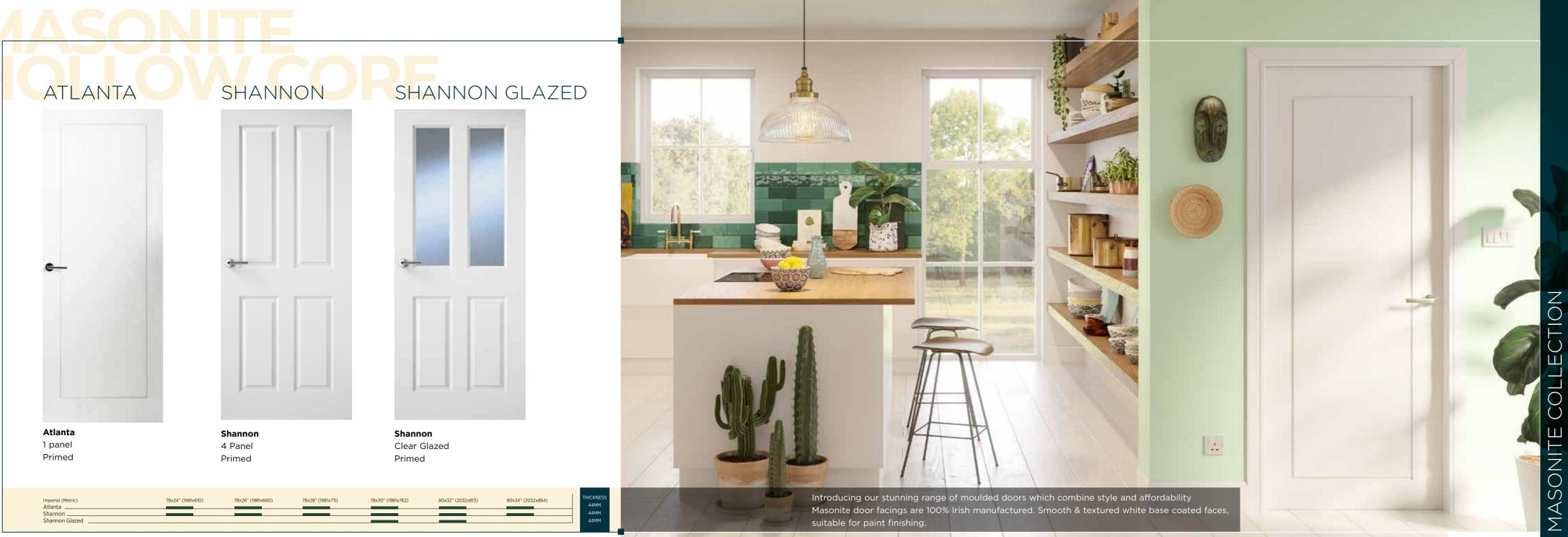
Ledged & Braced



**Reverse Detail** 

Imperial (Metric) Camden	78x24" (1981x610)	78x26" (1981x660)	78x28" (1981x711)	78x30" (1981x762)	80x32" (2032x813)	80x34" (2032x864)	THICKN 44MI
Ledged & Braced							44M
-							





I TO PERS






Introducing our stunning range of moulded doors which combine style and affordability Masonite door facings are 100% Irish manufactured. Smooth & textured white base coated faces, suitable for paint finishing.  $\angle$ 


VIEWING KILLESHANDRA

Your door can be your greatest friend in times of emergency. Our Fire Door collection is designed and tested to keep you safe when the situation demands it. Solid, easy to maintain and well styled we recommend making this an essential part of your door selection. All our fire doors are independently tested and certified with audits regularly carried out at place of manufacture that cover design, performance and quality assurance. Always refer to relevant fire door certificates for full instructions on installation and compliance.

Our premium moulded firedoor range is an exquisite collection of finely detailed moulded panel doors in both classic and contemporary styles. The smooth finish gives a sleek modern look and feel.

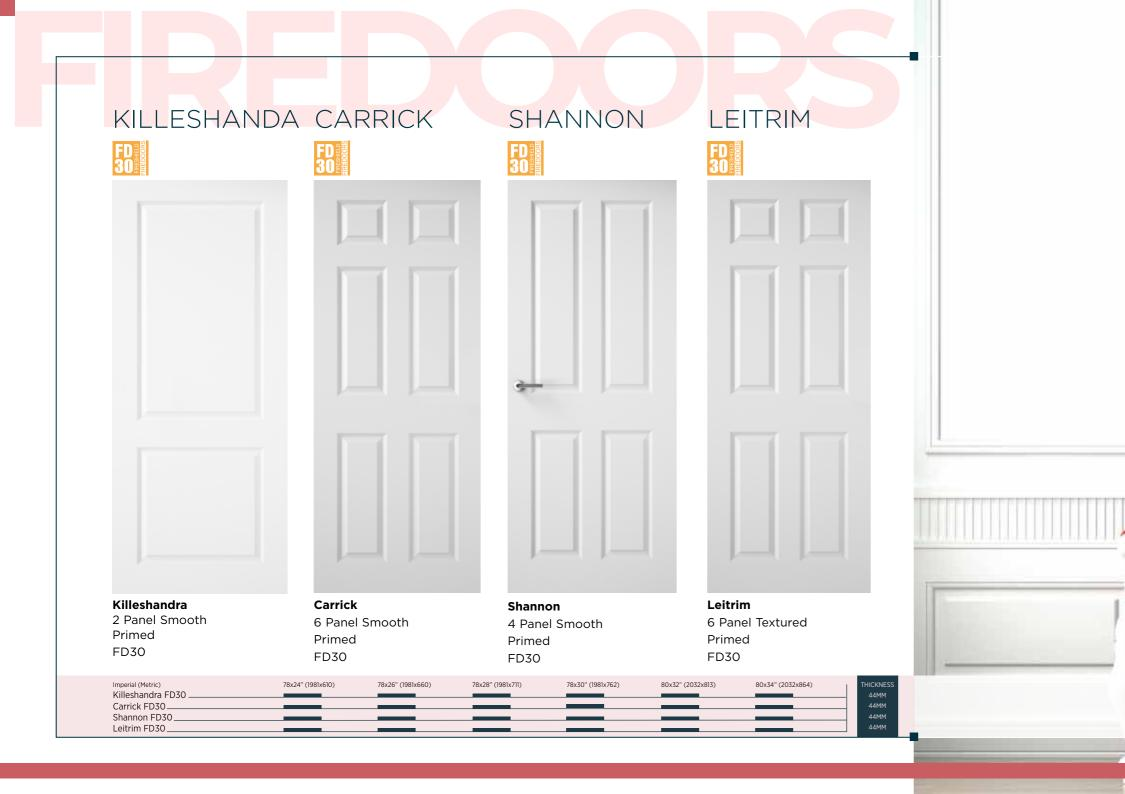















 $\bigcirc$  $\bigcirc$  $\alpha$  $\bigcirc$ С  $\bigcirc$ FIRE





51

# FLUSH OAK



Flush Oak Pre-Finished

Flush Oak Glazed Design 18G Pre-Finished

### Fire Frames, FD30, FD60 & Intumescent Fire Seals



FD30 Primed Frame (108mm, 133mm) Fire Only - Brown



FD30 Primed With Fireseal









FD60 Frame With Fireseal



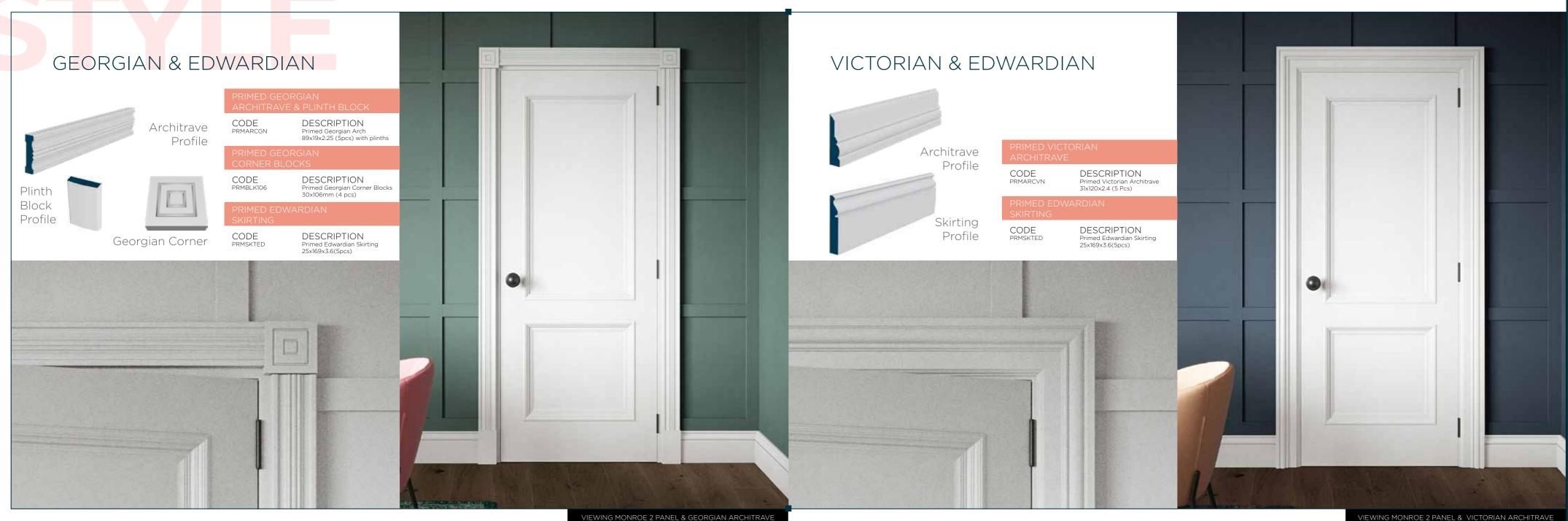
Fire & Smoke White

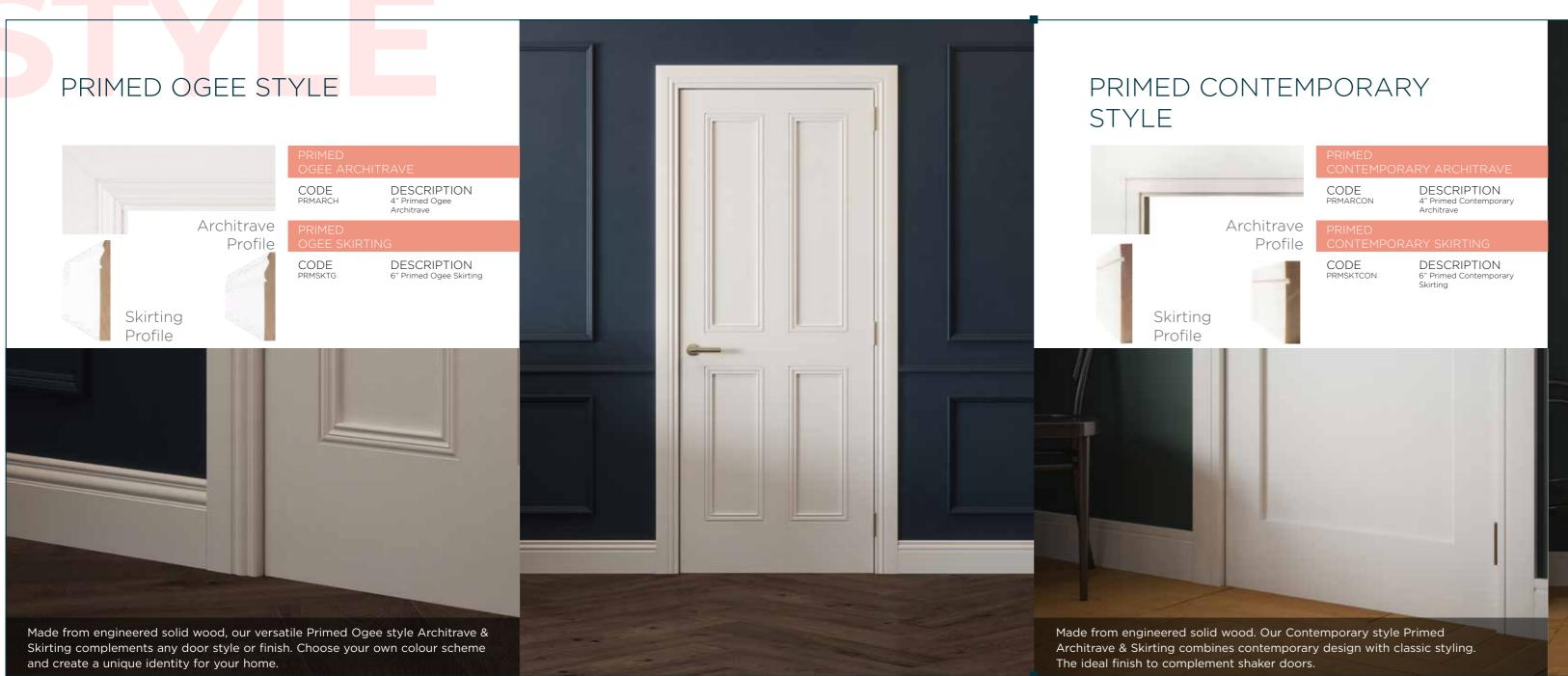













VIEWING ARDMORE DOOR & OGEE ARCHITRAVE



combined with the latest trend in Chamfered profiles makes this Architrave & Skirting a popular choice. Ideal for contemporary projects.

Ideal for contemporary projects, it adds a unique style to any home.



# $\mathcal{O}$ ORIE $\mathcal{O}$ ഗ $\Delta$ D001

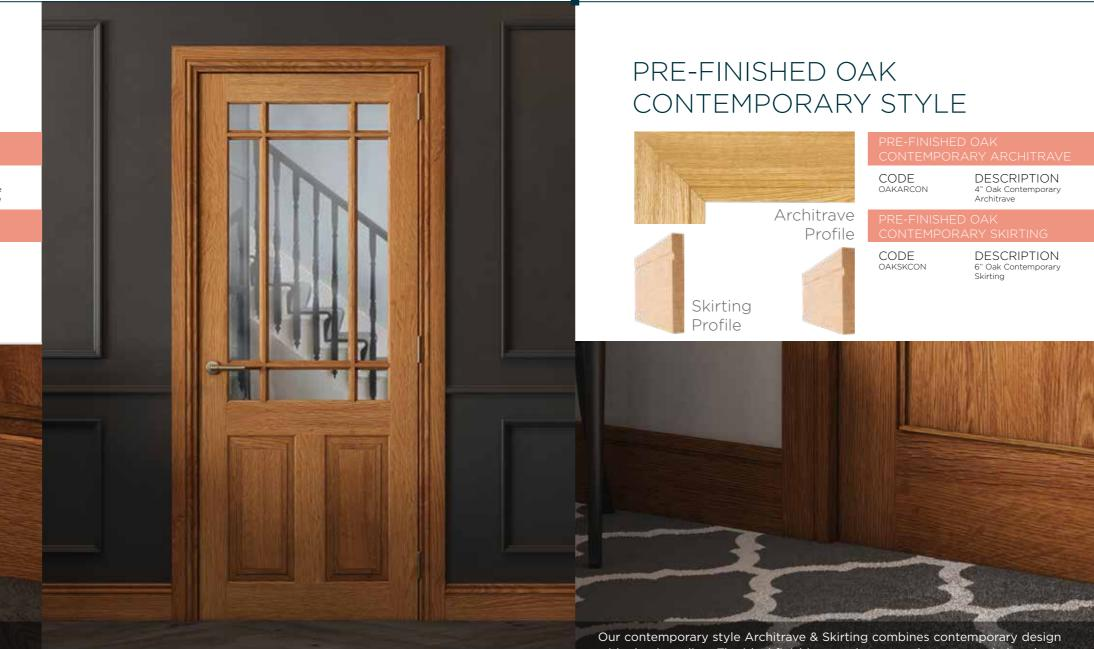
### VIEWING RUSHMORE & CHAMFERED ARCHITRAVE

# PRE-FINISHED OAK OGEE STYLE



	PRE-FINISHED OGEE ARCHITE	
	CODE oakarch oakarch3	DESCRIPTION 4" Oak Ogee Architrave 3" Oak Ogee Architrave
č Č	PRE-FINISHED OGEE SKIRTIN	
	CODE OAKSKTG OAKSKTG5	DESCRIPTION 6° Oak Ogee Skirting 5° Oak Ogee Skirting

Our Ogee style Architrave & Skirting is ideal for adding classic and authentic elegance to your home.



with classic styling. The ideal finishing touch to complement our shaker doors.



VIEWING RUSHMORE & CONTEMPORARY ARCHITRAVE

DOOR ACCESSORIES



Oak Frame (108mm,133mm,150mm)



Oak Pre-Finished Plant on Door Slip 94x12x2.2m







Primed White Frame (108mm,133mm,150mm)

Frames - All sizes supplied with plant on adjustable door stop



HOCKEY STICK

classic heritage look.





T-REBATE STRIP Our T-Rebate door slip is a convenient and stylish solution for double door installation.

### DOOR FRAMES

CODE	DESCRIPTION
OAKFRAM108	108mm Oak Door Frame
OAKFRAM	133mm Oak Door Frame
OAKFRAM150	150mm Oak Door Frame
PRMFRAM108	108mm Primed Door Frame
PRMFRAM133	133mm Primed Door Frame
PRMFRAM150	150mm Primed Door Frame

SADDLE E	BOARD, STOPS & SLIPS
CODE KDS001P KDS018P SBWD36 SBWD18 OAKSTOP OAKSLIP	DESCRIPTION IM Oak Saddle Board I.8M Oak Saddle Board IM White Deal Saddle Board I.8M White Deal Saddle Board Oak Plant On Door Stop Oak Plant On Door Slip

Further enhance your Architrave with the addition of our elegant hockey stick, creating a

CODE	DESCRIPTION
OAKHOCK	Oak Hockey Stick
PRMHOCK	Primed Hockey Stick
440AKTR	Oak T-Rebate Moulding
44PRMTR	White T-Rebate Moulding

44BLKTR Black T-Rebate Moulding

T-REBATES & HOCKEY

### SLIDING DOOR KITS

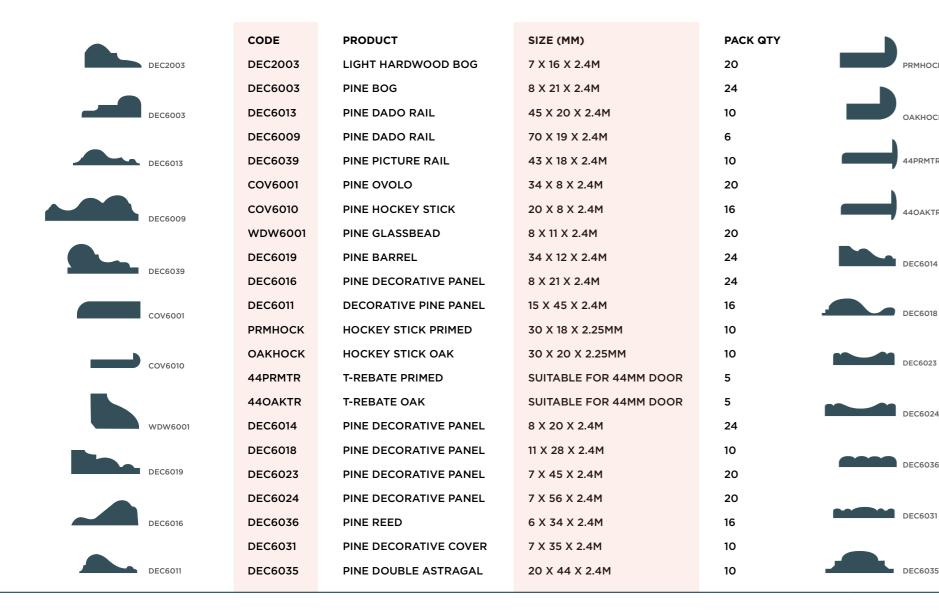
ODE	DESCRIPTION
1557702	Manhattan Aluminum Sliding Door Kit
1557704	2m Sliding Door Rail Aluminium Cover
1557706	Sliding Door Rail Soft Close Mechanism
1557705	2m 100kg Loft Black Sliding Door Rail Kit
1557708	Loft Sliding Door Rail Soft Close
1557713	Double Door Joining Bracket for Loft Rails



SSORIES  $\triangleleft$  $\Delta$ DOO

## DECORATIVE MOULDINGS

Our collections of Decorative and Architectural Mouldings are of the highest quality and can add a design feature or totally transform the look or character of a whole room.









# Shaker Wall Panelling

Create a custom feature wall to complement your unique style using our Shaker Wall Panelling.

- Premium Quality MDF
- Simply cut to size
- Fits directly on to the wall
- Easy to fit with glue or nails
- Primed finish, ready to paint

Pack contains 10 lengths of 2.4m 100mm x 9mm x 2400mm

Product Code: PRMSH100





# RADIATOR COV

The radiator cover collection from Tema aims to bring style and elegance to your home. Our radiator covers are effortless both in aesthetic and build, you can upgrade the look of your home by turning your radiator into a perfect piece of furniture for your living space that can be assembled in minutes!

What Tema radiator covers promise to deliver:

- Our radiators covers are designed to allow heat to flow freely
- Protect infants from dangerous hot surfaces
- Conceal unsightly radiators and provide a new piece of furniture for your home
- Can be used as a stand alone piece of decorative furniture where no radiator is present.
- Assemble within minutes and without professional help


To view the full collection, please visit us at www.bghome.ie







### GEORGIAN GEORGIAN TWO TONE



- Luxurious Georgian style.
- Satin White.
- Oregan grille removes for easy access to radiator valves.
- Available in 3 popular sizes.
- Easy click assembly with wall fixings.

1.1.1.1.1.1		

- Prefinished white and oak veneer.
- Assembles in minutes.
- Easy 'keyslot fittings.
- Includes grille

All Sizes in mm		Small	Medium	Large		ng Your Radiator Cover
Width	External Cabinet Size Maximum Radiator Size	1017 910	1198 1100	1710 1600	Step 1	Measure your radiator size (including valves)
Height	External Cabinet Size Maximum Radiator Size	800 750	900 855	900 855	Step 2	Choose your radiator cover design
Depth	External Cabinet Size Maximum Radiator Size	180 100	200 120	200 120	Step 3	Choose the appropriate radiator cover size



RADIATOR

# CLASSIC ADJUSTABLE

# TWO TONE ADJUSTABLE



- Pre-finished White.
- Adjustable width for perfect fit.
- Assembles in minutes.
- Easy 'keyslot fittings.
- Includes grille.

0	17 (TS)	50	2.24
1		1 X 2 3	
		- Sec. 9	
	A Second	- <b>2</b> .255	

- Adjustable width for perfect fit.
- Complete with best selling Oregan screen.
- Pre-finished White & Oak Veneer.
- Available in medium and large.
- Easy click assembly with wall fixings.

All Sizes in mm		Medium	Large	Choosir	ng Your Radiator Cover
Width	External Min Cabinet Size Max	975 1425	1430 2000	Step 1	Measure your radiator size (including valves)
	Maximum Min Radiator Size Max	900 1350	1355 1925	Step 2	Choose your radiator cover design
Height	External Cabinet Size Maximum Radiator Size	918 870	918 870	Step 3	Choose the appropriate radiator cover size
Depth	External Cabinet Size Maximum Radiator Size	220 140	220 140		



# RHODE ISLAND

1	3 2		Per la
-			
1			
-			
1	1		
-	7 5		

- Contemporary design.
- Pre-Finished in Satin White.
- Slatted grill removes for easy access to radiator valves.
- Available in 3 popular sizes.
- Easy click assembly with wall fixings.

All Siz	All Sizes in mm		Medium Large		Choosing Your Radiator Cover	
Width	n External Cabinet Size Maximum Radiator Size	1020 940	1195 1113	1710 1640	Step 1	Measure your radiator size (including valves)
Height	t External Cabinet Size Maximum Radiator Size	800 775	900 870	900 870	Step 2	Choose your radiator cover design
Depth	n External Cabinet Size Maximum Radiator Size	180 110	200 130	200 130	Step 3	Choose the appropriate radiator cover size



....

# CONTEMPORARY ADJUSTABLE



- Adjustable width for perfect fit.
- Complete with best selling Oregan screen.
- Pre-finished White & Oak Veneer.
- Available in medium and large.
- Easy click assembly with wall fixings.

All Sizes in mm			Medium Large		Choosing Your Radiator Cover	
Width	External Cabinet Size	Min Max	975 1425	1430 2000	Step 1	Measure your radiator size (including valves)
	Maximum Radiator Size	Min Max	900 1350	1355 1925	Step 2	Choose your radiator cover design
Height	External Cabir Maximum Rad		918 870	918 870	Step 3	Choose the appropriate radiator cover size
Depth	External Cabir Maximum Rad		220 140	220 140		



# TO ENSURE THAT YOUR DOORS LOOK AND PERFORM TO THE HIGHEST STANDARDS,

## Please Follow These Care And Installation Guidelines:

### WHEN YOU RECEIVE YOUR DOORS

You should check each door thoroughly to ensure it is in perfect condition and have not been damaged during transit or storage and report any problems immediately. Always use 2 people when lifting doors and lift by the edges and not by the glazing bars or panels. Allow your doors at least 7 days to acclimatise to the room where they will be fitted. Store them at normal room temperature (about 20 degrees) lying FLAT on 3 battens to allow the air to circulate. Ensure the room is dry and well ventilated.

### **TEMPERATURE & HUMIDITY**

All timber naturally expands when it absorbs moisture, and contracts when it dries. It is vitally important that your doors are protected from extremes of heat and humidity. Never fit or store doors in a newly plastered room or building. Please allow at least three months to ensure the rooms have been heated and dried thoroughly. We recommend that rooms are maintained between 18 - 20 degrees Celsius and between 40% - 60% humidity. Extremes of heat, dryness or humidity can cause cracking or warping. If under-floor heating is installed, it is recommended that it is not kept at a high setting for prolonged periods and at least 3 coats of sealer are applied on the bottom edge of each door.

### UNFINISHED DOORS - SEAL BEFORE HANGING

You must not hang unfinished doors without fully sealing all surfaces, edges & cut-outs. It is very important that end grain on the top and bottom edges of the door is fully sealed as this is where moisture can most easily enter the door. Failure to properly seal the door can result in swelling, twisting, bowing, de-lamination or cracking. These problems may occur immediately or over a prolonged period depending on the conditions. We recommend that 2 coats of solvent based sealer are used. In areas such as bathrooms, kitchens and hot presses, where variations in humidity are likely, we recommend an extra coat of sealer. Water based finishes are NOT suitable for sealing wooden doors and base coat stains or primers are not considered to be an adequate sealant.

### PRIMED/PRE-FINISHED DOORS - RESEAL AFTER ALTERING

When primed or prefinished doors are already fully sealed, it is important to reseal all exposed surfaces after trimming or cutting out for locks and hinges. Handle pre-finished doors with extreme care to ensure the surface is not damaged in any way. Doors should not be laid on their side or edge without protecting the surface with cardboard.

### ALL PRE-GLAZED DOORS FITTED WITH SAFETY GLASS

For your safety, all our pre-glazed doors use toughened or laminated glass. Take care to avoid any impact to glass when hanging or fitting the hardware. For a superior finish, some of our Pre-Glazed doors may be glazed using the Cassette Glazing System and cannot be replaced. Glass should be checked thoroughly in daylight before hanging and any defects reported immediately.

### **GLASS MAINTENANCE**

Glass may be cleaned using a soft damp cloth. Do not use any abrasives or cleaning fluids. Care should be taken when cleaning leaded or screen printed glass as excessive cleaning can damage or remove the finish.

### INSTALLING YOUR DOOR

Before you start, inspect your doors thoroughly on all sides. Any roughness or slight gaps on unfinished or primed doors can simply be rectified by light sanding. Wood filler may be used if necessary to achieve a perfect finish. If you need to trim the door, reduce equally on both sides by no more than 5mm. The top and bottom of the door should not be reduced by more than 10mm to maintain the proportions and stability of the door. Do not fit locks where the stile meets the mid-rail, as this could weaken the door Joints. Keep the lock cavity to a minimum. Locks etc. must be installed before hanging the door and always use 3 hinges. Care should be taken to ensure hinges are fitted in perfect alignment. When fitting double doors we recommend using a T-Rebate strip (see page 90).

### FINAL FINISHING (UNFINISHED DOORS ONLY)


When the sealed door is hung, it should be finished immediately with a good, oil based paint or varnish treatment. Always follow the manufacturers' instructions for the paint stain or varnish to be used. All surfaces of the door must be treated at the same time to prevent moisture imbalance, do not finish one side of the door only.

### CARE AND MAINTENANCE

Regular care and maintenance will enhance the appearance and pro-long the life of your doors. Annual inspection and touch ups will prevent any breakdown of the finish and also protects the timber from deterioration. Panels are floating and can expand or contract to allow for variations in temperature. This can occasionally expose paint lines along the edges. This is not a fault and can easily be sanded and refinished. Regularly clean glass with warm, soapy water. Avoid using abrasives or excessive scrubbing as this may cause scratches or remove designs.

### LIMITED 12 MONTH GUARANTEE ON INDOORS

All Indoors Products are guaranteed against any manufacturing faults or defects for a period of 12 months from date of purchase. For our guarantee to be valid, all of the above guide-lines must be followed. Timber is a naturally grown product which makes every door unique as such there can be a certain amount of colour variation in the timber or the veneer. Uniformity of grain or knots cannot be guaranteed. In the event that there is any defect in the product arising from manufacture or materials, we will immediately replace or refund the door, however no liability can be accepted for any other consequential costs such as painting, storage or installation.





INDEX





INDOORS IS A TRADEMARK OF B&G LIMITED, FIND US AT WWW.BGHOME.IE OR CONTACT US ON (01) 4569300 Follow us on Social



www.indoors.ie